CONCH ▼ENTURE 中国海螺创业控股有限公司

Interim

2020



CONCH VENTURE 2020 Interim Results Presentation

Contents

01


02



Project Development

03 Project Operation

04 Future Prospects



CONCH ▼ENTURE 中国海螺创业控股有限公司

Part

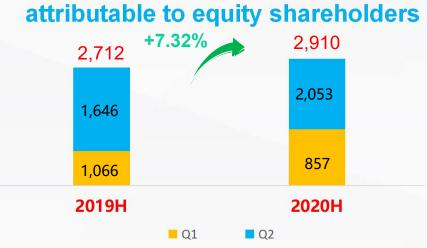
Financial Information

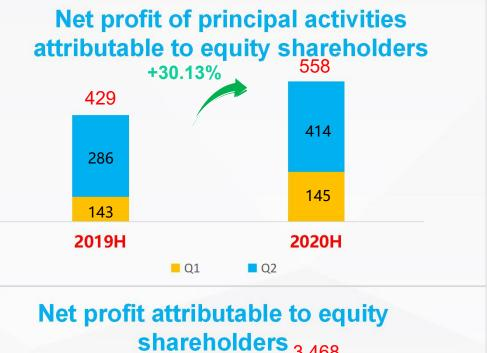


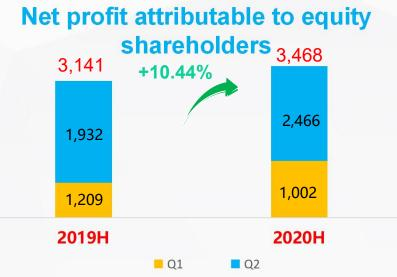
Operating Performance

(RMB million)

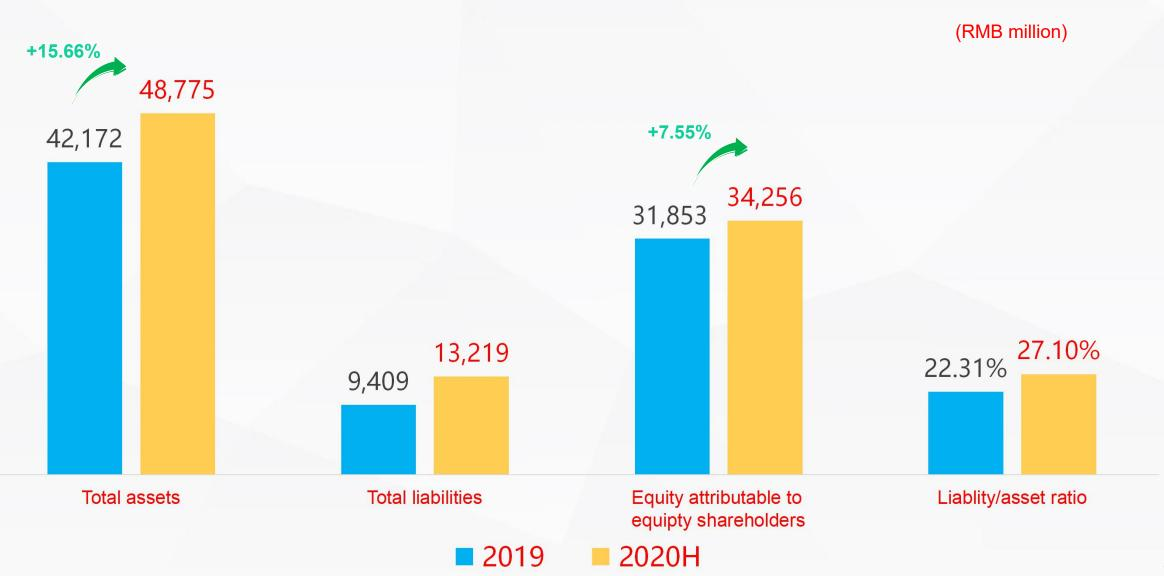






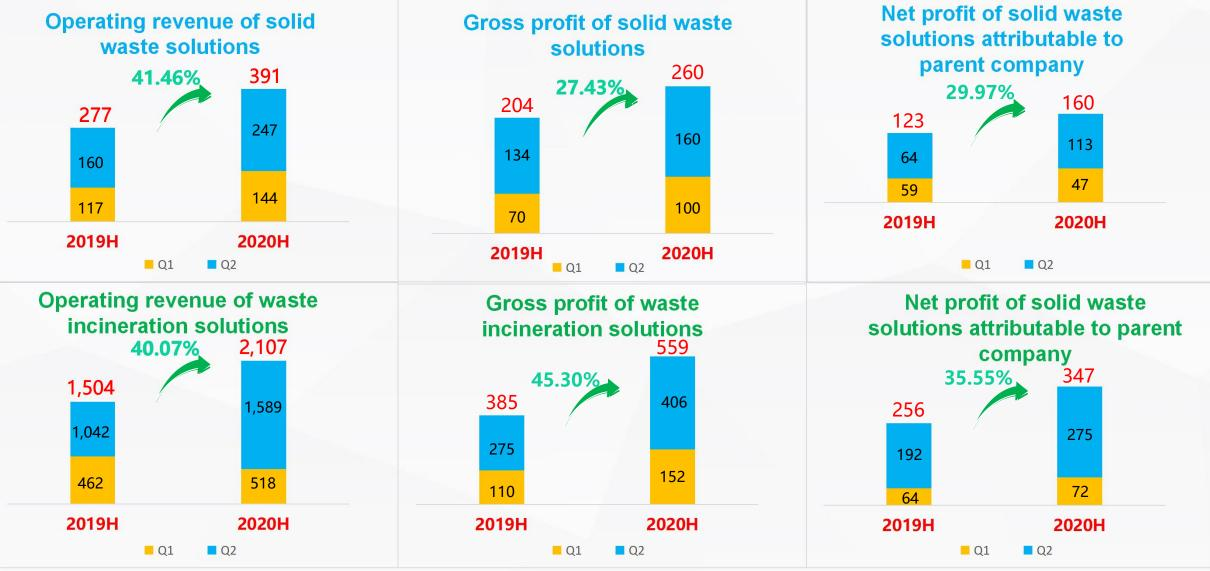


Financial Position



13 Dual Engines Driven Performance

(RMB million)

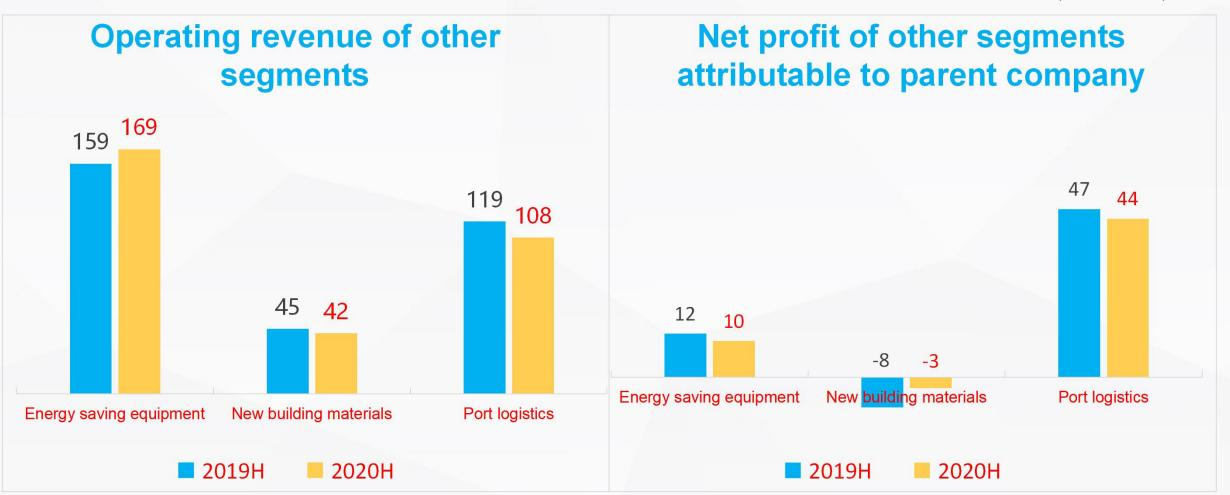


Waste Disposal Revenue Composition

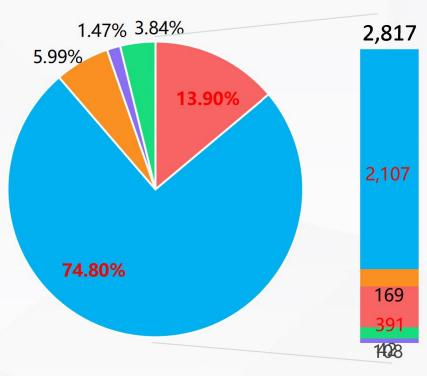
Revenue	January - June 2020		January - Jı	ıne 2019	Change in	Change in	
Composition	Amount (RMB'000)	Proportion (%)	Amount (RMB'000)	Proportion (%)	amount (%)	proportion (ppts)	
Construction revenue	1,809,173	85.87	1,350,712	89.80	33.94	-3.93	
Waste treatment by cement kilns	27,544	1.31	11,551	0.77	138.46	0.54	
Grate furnace waste power generation	1,781,629	84.56	1,339,161	89.03	33.04	-4.47	
Operating revenue	226,677	10.76	103,328	6.87	119.38	3.89	
Waste treatment by cement kilns	23,478	1.11	25,119	1.67	-6.53	-0.56	
Grate furnace waste power generation	203,199	9.65	78,209	5.20	159.82	4.45	
Interest income	71,106	3.37	50,132	3.33	41.84	0.04	
Waste treatment by cement kilns	25,216	1.19	29,974	1.99	-15.87	-0.80	
Grate furnace waste power generation	45,890	2.18	20,158	1.34	127.65	0.84	
Total	2,106,956	100.00	1,504,172	100.00	40.07	-	

Revenue and Net Profit of Other Segments Attributable to Parent Company

(RMB million)



Proportion of Revenue and Net Profit Attributable to (1.6)**Parent Company of Each Segment**



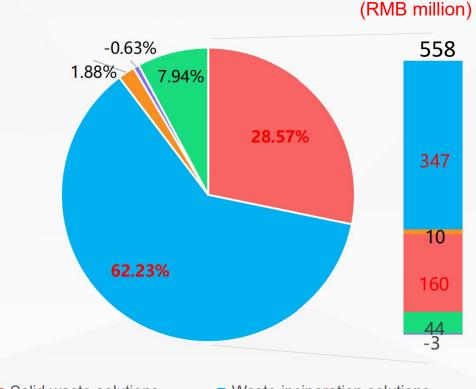
Solid waste solutions

Waste incineration solutions

- Energy saving equipment
- Port logistics

New building materials





- Solid waste solutions Energy saving equipment
- Port logistics

- Waste incineration solutions New building materials

Proportion of Net Profit Attributable to Parent Company of Each Segment

CONCH ▼ENTURE 中国海螺创业控股有限公司

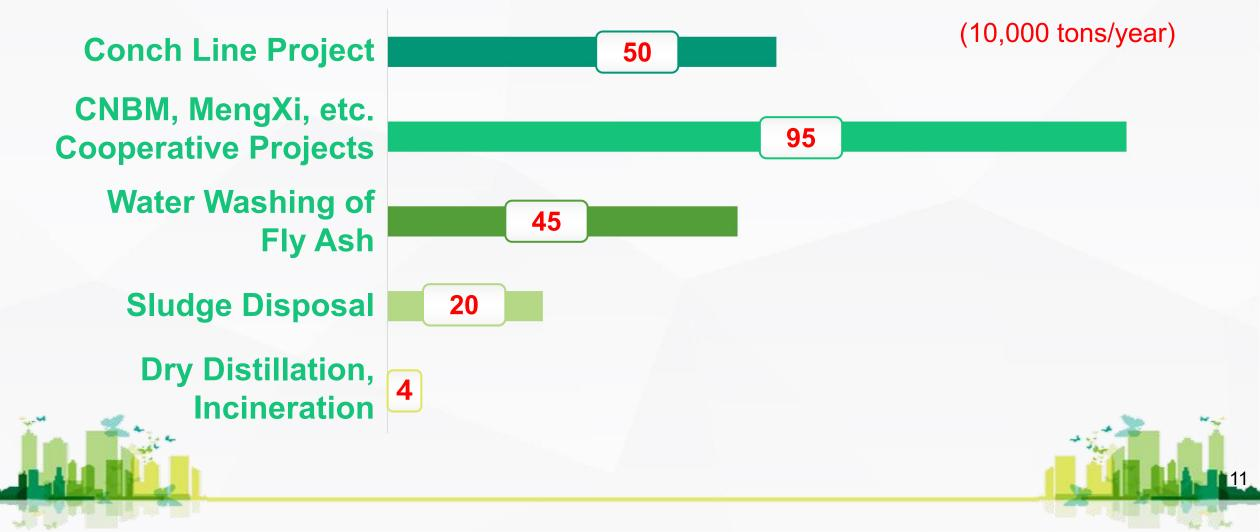
Part

Project Development



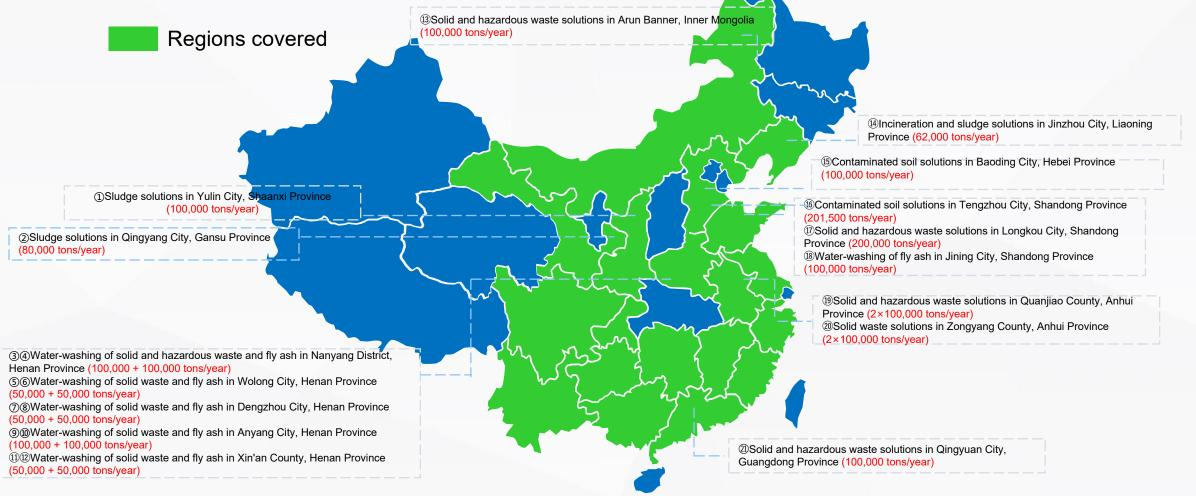
Solid Waste Solutions

In 2020YTD, the Group successfully won **21** solid waste projects and involved the treatment volume of approximately **2.14** million tons/year. Including:



Solid Waste Solutions

19 provinces, municipalities and autonomous regions across the country have been covered by the solid waste solutions. New projects obtained in 2020YTD are as follows:





So far, the Group built the solid and hazardous waste processing capacity of **7.86** million tons/year, as detailed in the table below:

(Unit: 10,000 tons/year)

		Hazardous waste								Solid waste	
	Joint treatment by cement kilns					Dry distillation					
Category	Сс	onch's Projec	cts	Coo	perative Proj	ects	Fly ash (Under construct ion)	n Comprehens ive (Complet of utilization of ed, unde		Put-into- operation	Under construc
	Put-into- operation	Hazardous waste Qualificatio ns	Under construct ion	Put-into- operation	Hazardous waste Qualificatio ns	Under constructi on		(Under	constructi on)	oporation	tion
Treatment Capacity	140	90.45	90	61.5	46.56	238.15	80	9.7	20	79.5	67

Completed Hazardous Waste Projects

No.	Construction status	Project location	Processing capacity	Hazardous waste qualification	Time of completion	Way of cooperation
1		Fuping County, Shaanxi	100,000 tons/year	100,000 tons/year	April 2016	
2		Qian County, Shaanxi Province	70,000 tons/year	63,600 tons/year	April 2017	100% Held by Yaobai
3		Qianyang County, Shaanxi Province	100,000 tons/year	100,000 tons/year	October 2018	Environmental Protection
4		Tongchuan City, Shaanxi Province	100,000 tons/year	81,500 tons/year	August 2019	
5		Wuhu City, Anhui Province	2×100,000 tons/year	130,000 tons/year (2 phases)	December 2017	
6		Yiyang County, Jiangxi Province	2×100,000 tons/year	170,000 tons/year (2 phases)	May 2018	
7	Put-into-operation	Xingye County, Guangxi Province	2×100,000 tons/year	Phase 1: 95,000 tons/year Phase 2: 66,500 tons/year	August 2018	
8		Suzhou City, Anhui Province (Phase 1)	100,000 tons/year	50,000 tons/year	August 2018	Wholly owned project
9		Wenshan City, Yunnan Province (Phase 1)	100,000 tons/year	60,000 tons/year	August 2019	
10		Sishui County, Shandong Province	100,000 tons/year	13,950 tons/year	January 2020	
11		Qiyang County, Hunan Province	100,000 tons/year	59,000 tons/year	January 2020	
12		Yangchun City, Guangdong Province	100,000 tons/year	70,000 tons/year	August 2020	
13		Zhong County, Chongqing	2×100,000 tons/year	90,000 tons/year	June 2019	65% Held by the Group
14		Qingzhen City, Guizhou Province	100,000 tons/year	100,000 tons/year	September 2019	85% Held by the Group
	Sub	total	1,770,000 tons/year	1,249,600 tons/year		

Hazardous Waste Projects under Construction and Proposed

No.	Construction status	Project status	Processing capacity	Estimated time of completion	Way of cooperation	Remark
15		Suzhou City, Anhui Province (Phase 2)	100,000 tons/year	September 2020		
16	Project under	Linxiang City, Hunan Province	100,000 tons/year	January 2021		
17	construction	Longan County, Guangxi Province	100,000 tons/year	January 2021	Wholly owned project	
18		Ningguo City,Anhui Province	100,000 tons/year	June 2021		CKK to solid waste treatment
	Su	ıb-total	400,000	0 tons/year		
19		Wenshan City, Yunnan Province (Phase 2)	100,000 tons/year		Wholly owned project	
20	Submit for	Quanjiao County, Anhui Province	200,000 tons/year			
21	approval	Baoshan City, Yunnan Province	100,000 tons/year	1		CKK to solid waste treatment
22		Qingyuan City, Guangdong Province	100,000 tons/year		65% Held by the Group	
	Su	ıb-total	500,000	0 tons/year		
		Total	2,670,00	00 tons/year		

Solid Waste Projects

No.	Construction status	Project Site	Processing capacity	Estimated Completion Time	Cooperation Method
1		Mian County, Shaanxi Province	45,000 tons/year	October 2017	100% Held by Yaobai Environmental Protection
2		Huaining County, Anhui Province	70,000 tons/year	September 2017	
3		Huaibei City, Anhui Province	70,000 tons/year	December 2017	
4	Put-into-operation	Xianyang City, Shaanxi Province	300,000 tons/year	August 2019	Whelly owned project
5		Liangping District, Chongqing City	75,000 tons/year	September 2019	Wholly owned project
6		Guangyuan City, Sichuan Province	70,000 tons/year	January 2020	
7		Fanchang District, Anhui Province	210,000 tons/year	July 2020	
	S	ub-total	840,000 tons/year		
8	Project under	Chizhou City, Anhui Province	100,000 tons/year	November 2020	
9	construction	Yiyang City, Hunan Province	70,000 tons/year	January 2021	Wholly owned project
10		Xinhua County, Hunan Province	100,000 tons/year		
11	Submit for approval	Zongyang County, Anhui Province	200,000 tons/year	1	
12		Dazhou City, Sichuan Province	200,000 tons/year		80% Held by the Group
	S	ub-total	670,000 tons/year		
		Total	1,510,000 tons/year		

Cooperative Projects with CNBM, MengXi, etc.

No.	Construction status	Partner(s)	Project location	Processing capacity	Hazardous waste qualification	Estimated time of completion	Way of cooperation	Remark	
1	Put-into-operation	South	Sanming City, Fujian Province	100,000 tons/year	20,500 tons/year	August 2019	35% Held by Haizhong		
2	Fut-into-operation	Cement	Yixing City, Jiangsu Province	100,000 tons/year	100,000 tons/year	December 2019	35 % Field by Flaizholig		
		Sub-total		200,000 tons/year	120,500 tons/year				
3			Dezhou City, Shandong Province	100,000 tons/year		September 2020	50% Held by Haizhong		
4			Luoyang City, Henan Province	100,000 tons/year		January 2021	100% Held by Haizhong		
5		China United	Jiyuan City, Henan Province	100,000 tons/year		January 2021	100 % Heid by Haizhong		
6		Cement	Taian City, Shandong Province	100,000 tons/year		January 2021	- 10/ 11 11 11 11 11		
7	Project under construction		Baoding City, Hebei Province	100,000 tons/year	1	April 2021	51% Held by Haizhong	Contaminated soil project	
8	concluded		Dengfeng City, Henan Province	100,000 tons/year		May 2021			
9		South	Chongzuo City, Guangxi Province	100,000 tons/year		January 2021	100% Held by Haizhong		
10		Cement	Guilin City, Guangxi Province	100,000 tons/year		February 2021			
11		MengXi Cement	Hulunbuir, Inner Mongolia	50,000 tons/year		September 2021	65% Held by the Group		
		Sub-total		850,000 tons/year					
12			Nanyang City, Henan Province	100,000 tons/year					
13			Wolong City, Henan Province	50,000 tons/year			100% Held by Haizhong	General solid waste	
14]	China United	Dengzhou City, Henan Province	50,000 tons/year					General solid waste
15		Cement	Tengzhou City, Shandong Province	201,500 tons/year			51% Held by Haizhong	Contaminated soil project	
16			Anyang City, Henan Province	100,000 tons/year			100% Held by Haizhong	General solid waste	
17			Xinʻan County, Henan Province	50,000 tons/year			100 % Held by Haizhong	General solid waste	
18	Submit for approval	Sinoma Cement	Luoding City, Guangdong Province	80,000 tons/year	1	1	40% Held by Haizhong		
19	approrai	Qilianshan Cement	Jiayuguan City, Gansu Province	200,000 tons/year			100% Held by Haizhong		
20]	South	Fuyang District, Zhejiang Province	200,000 tons/year			65% Held by Haizhong		
21]	Cement	Quzhou City, Zhejiang Province	100,000 tons/year			100% Held by Haizhong	General solid waste	
22		MengXi Cement	Ordos, Inner Mongolia	100,000 tons/year			65% Held by the Group		
23		weng zi Gement	Arun Banner, Inner Mongolia	100,000 tons/year					
24		Fanlin Cement	Longkou City, Shandong Province	200,000 tons/year			53% Held by the Group		
		Sub-total		1,531,500 tons/year					
		Total		2,581,500 tons/year	120,500 tons/year				

Fly Ash Washing and Oily-bearing Sludge Projects

No.	Construction status	Project type	Project Site	Processing capacity	Estimated Completion Time	Remark	
1	Project under construction		Wuhu City, Anhui Province	100,000 tons/year	December 2020		
2			Yiyang City, Hunan Province	50,000 tons/year June 2021			
3			Yiyang County, Jiangxi Province	100,000 tons/year			
4			Xianyang City, Shaanxi Province	100,000 tons/year			
5			Nanyang City, Henan Province	100,000 tons/year			
6		Fly Ash washing	Jining City, Shandong Province	100,000 tons/year	,		
7	 Approval for construction 		Wolong City, Henan Province	50,000 tons/year	/		
8			Dengzhou City, Henan Province	50,000 tons/year		100% Held by Haizhong	
9			Xin'an County, Henan Province	50,000 tons/year			
10			Anyang City, Henan Province	100,000 tons/year			
	Sub-total		800,000 tons/year				
11	Completed	Oily-bearing sludge	Yulin City, Shaanxi Province (Bangda)	100,000 tons/year	May 2020 (Acquisition)	70% Held by the Group	
12		Dry distillation	Wuhu City, Anhui Province	15,000 tons/year	January 2021		
13	Project under construction	Integrated utilization	Zhejiang Ninghai Xinyuantai	40,000 tons/year	January 2021	70% Held by the Group	
14		Sludge disposal + incineration	Jinzhou City, Liaoning Province(Phase 1)	Sludge disposal: 20,000 tons/year; Incineration: 42,000 tons/year	August 2021	52% Held by the Group	
15		Landfill	Jinzhou City, Liaoning Province(Phase 2)	Rigid landfill:209,000 cubic meters			
16	Submit for approval	Oily-bearing sludge	Qingyang City, Gansu Province	80,000 tons/year	/	80% Held by the Group	
	Sub-total			297,000 tons/year			
	Total			1,097,000 tons/year			

3 Waste Power Generation

To report date, the Group has obtained 8 waste power generation projects, involving a disposal size of 1,480,000 tons/year (4,300 tons/day)



Completed Waste Power Generation Projects

No.	Construction status	Project Site	Processing capacity	Time of completion	Cooperation Method
1		Jinzhai County, Anhui Province(Phase 1)	100,000 tons/year (300 tons/day)	January 2016	
2		Tongren City, Guizhou Province	2×100,000 tons/year (2×300 tons/day)	July 2017	
3		Yanshan County, Yunnan Province	70,000 tons/year (200 tons/day)	August 2017	
4		Huoqiu County, Anhui Province	2×140,000 tons/year (2×400 tons/day)	January 2018	
5		Li County, Hunan Province	240,000 tons/year (700 tons/day)	April 2018	
6		Songming County, Yunnan Province	100,000 tons/year (300 tons/day)	January 2019	
7		Shanggao County, Jiangxi Province	140,000 tons/year (400 tons/day)	February 2019	
8		Yiyang County, Jiangxi Province	2×100,000 tons/year (2×300 tons/day)	June 2019	
9		Shache County, Xinjiang Uyghur Autonomous Region	2×100,000 tons/year (2×300 tons/day)	June 2019	
10	Completed	Sishui County, Shandong Province	140,000 tons/year (400 tons/day)	June 2019	Wholly owned project
11		Bole City, Xinjiang Uyghur Autonomous Region	100,000 tons/year (300 tons/day)	July 2019	
12		Yang County, Shaanxi Province	100,000 tons/year (300 tons/day)	October 2019	
13		Baoshan City, Yunnan Province	2×140,000 tons/year (2×400 tons/day)	January 2020	
14		Fuquan City, Guizhou Province	100,000 tons/year (300 tons/day)	January 2020	
15		Lujiang County, Anhui Province (Phase 1)	180,000 tons/year (500 tons/day)	January 2020	
16		Xianyang City, Shaanxi Province (Phase 1)	2×250,000 tons/year (2×750 tons/day)	July 2020	
17		Xishui County, Guizhou Province(Phase 1)	140,000 tons/year (400 tons/day)	July 2020	
18		Shizhu County, Anhui Province	100,000 tons/year (300 tons/day)	August 2020	
		Sub-total	3,170,000 tons	/year (9,300 tons/day)	

Waste Power Generation Projects under Construction

No.	Construction status	Project location	Processing capacity	Estimated time of completion	Cooperation Method
19		Huoshan City,Anhui Province	140,000 tons/year (400 tons/day)	September 2020	
20		Jinzhai County, Anhui Province(Phase 2)	100,000 tons/year (300 tons/day)	October 2020	Wholly owned project
21		Dexing City, Jiangxi Province	140,000 tons/year (400 tons/day)	November 2020	90% Held by the Group
22		Tengchong City, Yunnan Province (Phase 1)	100,000 tons/year (300 tons/day)	November 2020	
23		Ningguo City, Anhui Province	140,000 tons/year (400 tons/day)	December 2020	
24		Luxi County, Yunnan Province (Phase 1)	100,000 tons/year (300 tons/day)	March 2021	Wholly owned project
25		Mang City, Yunnan Province (Phase 1)	100,000 tons/year (300 tons/day)	March 2021	
26		Luoping County, Yunnan Province (Phase 1)	100,000 tons/year (300 tons/day)	March 2021	
27		Suiyang County, Guizhou Province	140,000 tons/year (400 tons/day)	April 2021	70% Held by the Group
28	Projects under construction	Zongyang County, Anhui Province (Phase 1)	140,000 tons/year (400 tons/day)	May 2021	
29	construction	Shimen County, Hunan Province	180,000 tons/year (500 tons/day)	May 2021	Wholly owned project
30		Lujiang County, Anhui Province (Phase 2)	180,000 tons/year (500 tons/day)	May 2021	
31	1	Shahe City, Hebei Province	4×180,000 tons/year (4×500 tons/day)	June 2021	66% Held by the Group
32		Manzhouli, Inner Mongolia	140,000 tons/year (400 tons/day)	July 2021	
33		Zhenxiong County, Yunnan Province (Phase 1)	180,000 tons/year (500 tons/day)	July 2021	
34		Hanshou County, Hunan Province	140,000 tons/year (400 tons/day)	July 2021	
35		Wuwei City, Anhui Province (Phase 1)	180,000 tons/year (500 tons/day)	July 2021	
36		Jiuquan City, Gansu Province (Phase 1)	180,000 tons/year (500 tons/day)	August 2021	Wholly owned project
37		Panshi City, Jilin Province (Phase 1)	140,000 tons/year (400 tons/day)	August 2021	
38		Tongchuan City, Shaanxi Province	180,000 tons/year (500 tons/day)	September 2021	
39		Hejin City, Shanxi Province	180,000 tons/year (500 tons/day)	October 2021	
		Sub-total	3,600,00	0 tons/year (10,200 tons/day)	

Proposed Waste Power Generation Projects

No.	Construction status	Project Site	Processing capacity	Cooperation Method
40		Pingliang City, Gansu Province	2×180,000 tons/year (2×500 tons/day)	
41		Jinning District, Yunnan Province	140,000 tons/year (400 tons/day)	
42		Pingguo City, Guangxi Province	2×140,000 tons/year (2×400 tons/day)	
43		Xianyang City, Shaanxi Province (Phase 2)	2×250,000 tons/year (2×750 tons/day)	
44		Xishui County, Guizhou Province (Phase 2)	140,000 tons/year (400 tons/day)	
45		Zhenxiong County, Yunnan Province (Phase 2)	180,000 tons/year (500 tons/day)	
46		Mang City, Yunnan Province (Phase 2)	100,000 tons/year (300 tons/day)	
47		Wuwei City, Anhui Province (Phase 2)	180,000 tons/year (500 tons/day)	
48		Tengchong City, Yunnan (Phase 2)	100,000 tons/year (300 tons/day)	
49		Luxi County, Yunnan Province (Phase 2)	100,000 tons/year (300 tons/day)	
50		Jiuquan City, Gansu Province (Phase 2)	180,000 tons/year (500 tons/day)	Wholly owned project
51		Luoping County, Yunnan Province (Phase 2)	100,000 tons/year (300 tons/day)	
52	Approval for	Panshi City, Jilin Province (Phase 2)	140,000 tons/year (400 tons/day)	
53	construction	Shuangfeng County, Hunan Province	2×180,000 tons/year (2×500 tons/day)	
54		Zongyang County, Anhui Province (Phase 2)	140,000 tons/year (400 tons/day)	
55		Binzhou City, Shaanxi Province	2×100,000 tons/year (2×300 tons/day)	
56		Nanyang City, Henan Province	200,000 tons/year (600 tons/day)	
57		Zhangjiakou City, Hebei Province	180,000 tons/year (500 tons/day)	
58		Luzhai County, Guangxi Province	140,000 tons/year (400 tons/day)	
59		Naiman Banner, Inner Mongolia	140,000 tons/year (400 tons/day)	
60		Thái Nguyên, Vietnam	180,000 tons/year (500 tons/day)	51% Held by the Group
61		Bac Ninh, Vietnam	100,000 tons/year (300 tons/day)	74.86% Held by the Group
62		Tongzi County, Guizhou Province	140,000 tons/year (400 tons/day)	70% Held by the Group
63		Longkou City, Shandong Province	200,000 tons/year (600 tons/day)	60% Held by the Group
		Sub-total	4,480,000 tons/year (12,900 tons/	day)
		Total	11,250,000 tons/year (32,400 tons/	'day)



CKK Projects


No.	Construction status	Project Site	Business model	Processing capacity	Cooperation Method	
1		Pingliang City, Gansu Province		100,000 tons/year (300 tons/day)		
2		Qingzhen City, Guizhou Province		100,000 tons/year (300 tons/day)	Wholly owned project	
3		Yangchun City, Guangdong Province		70,000 tons/year (200 tons/day)		
4		Yuping County, Guizhou Province	BOT	30,000 tons/year (100 tons/day)	70% Held by the Group	
5		Xishui County, Guizhou Province		100,000 tons/year (300 tons/day)		
6		Qiyang County, Hunan Province		100,000 tons/year (300 tons/day)		
7	Completed	Shimen County, Hunan Province		70,000 tons/year (200 tons/day)		
8	Completed	Shuicheng County, Guizhou Province		70,000 tons/year (200 tons/day)		
9		Fusui County, Guangxi Province		70,000 tons/year (200 tons/day)		
10		Shuangfeng County, Hunan Province		70,000 tons/year (200 tons/day)		
11		Nanjiang County, Sichuan		70,000 tons/year (200 tons/day)		
12		Lingyun County, Guangxi Province		30,000 tons/year (100 tons/day)		
13		Ningguo City, Anhui Province		100,000 tons/year (300 tons/day)		
14		Linxia Hui Autonomous Prefecture, Gansu Province		100,000 tons/year (300 tons/day)		
15		Xingan County, Guangxi Province		100,000 tons/year (300 tons/day)		
16		Yingjiang County, Yunnan Province		70,000 tons/year (200 tons/day)		
		Sub-total		1,250,000 tons/year (3,70) tons/day)	
		Total		12,500,000 tons/year (36,1	00 tons/day)	

CONCH ▼ENTURE 中国海螺创业控股有限公司

Part

Project Operations

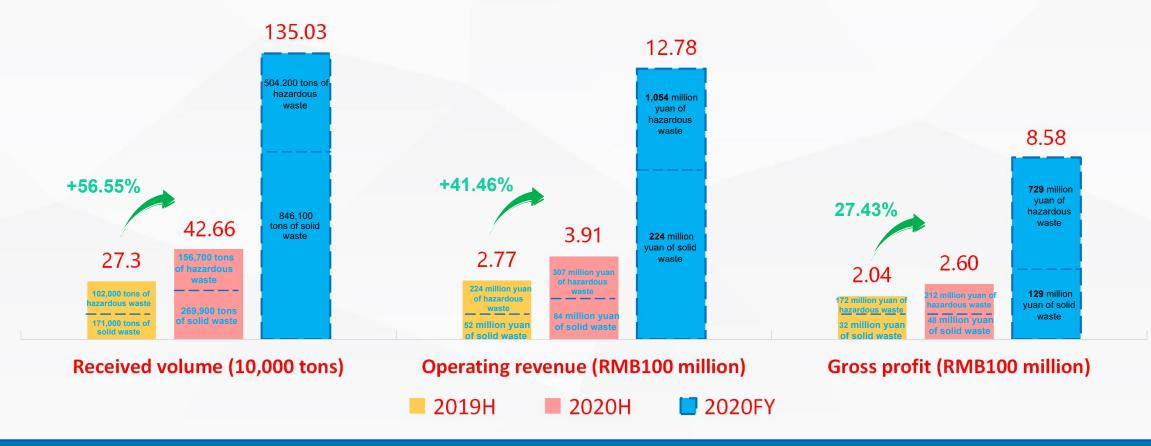
K



Project Operations - Solid Waste Solutions

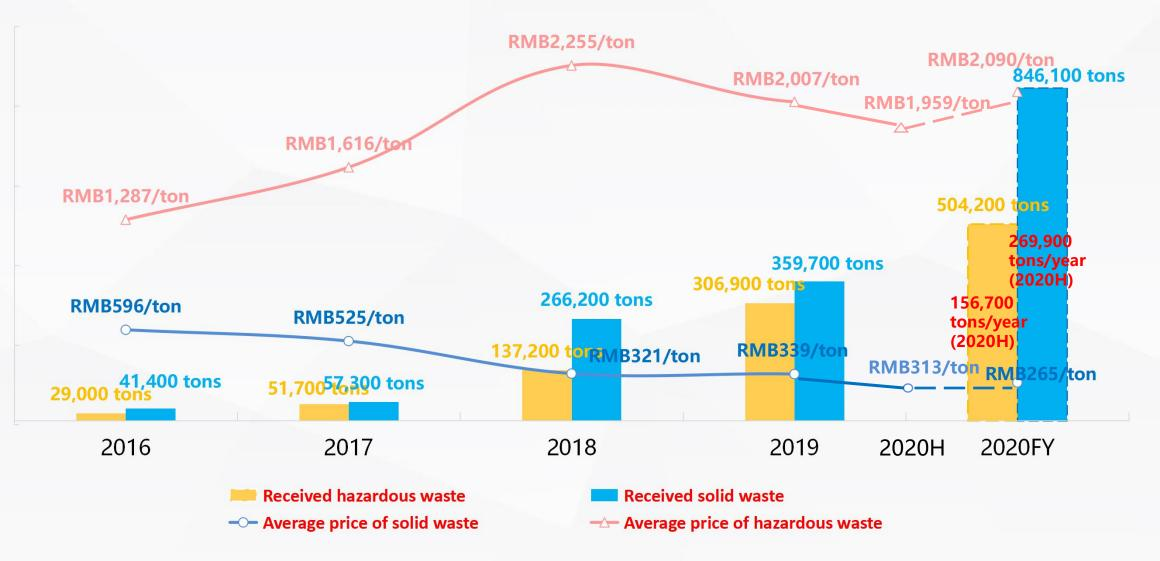
3.

- During the reporting period, 426,600 tons of solid and hazardous waste were received by the Group's factories, including 156,700 tons of hazardous waste and 269,900 tons of solid waste.
- Operating revenue was RMB 391 million, including RMB 307 million contributed by hazardous waste solutions, representing approximately 78% and RMB 84.45 million contribution by solid waste solutions, representing approximately 22%;
- Gross profit was RMB 260 million, the comprehensive gross profit margin of products was 66.52% where the gross profit margin of hazardous waste solutions was 69.25% and the gross profit margin of solid waste solutions was 57.49%.



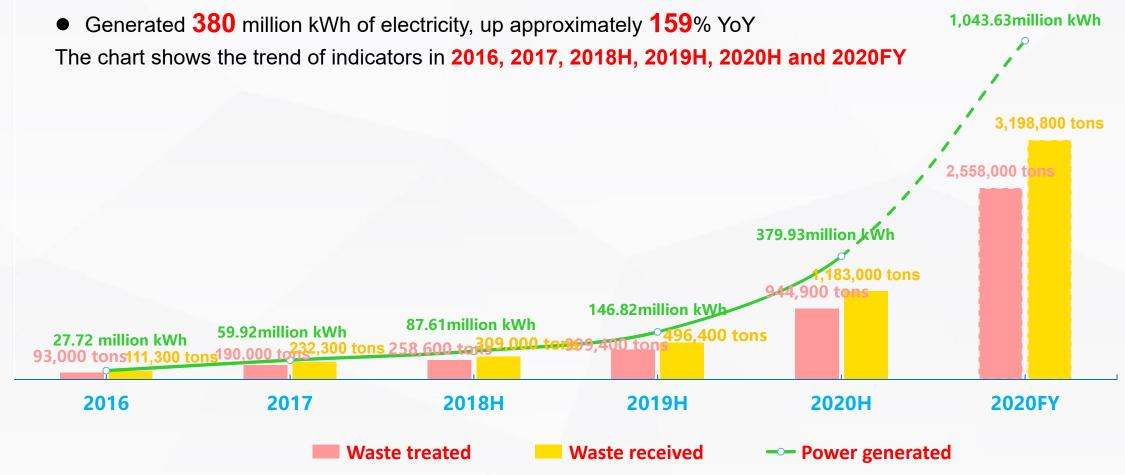
3.1 Project Operations - Solid Waste Solutions

The chart shows the trend of volume and price in 2016, 2017, 2018, 2019, 2020H and 2020FY.



3.2 Project Operations - Waste Power Generation

- During the reporting period, the Group received a total of 1,183 thousand tons of household waste, up approximately 138% YoY,
- Disposed **944.9** thousand tons of household wastes were disposed, up approximately **137**% YoY



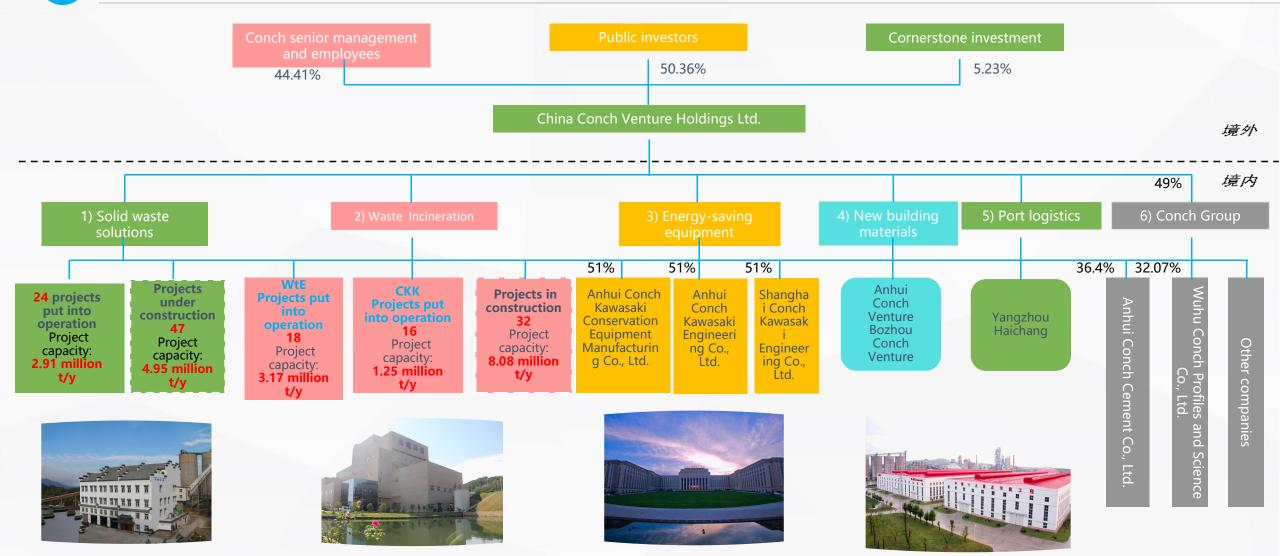
CONCH ▼ENTURE 中国海螺创业控股有限公司

Part

Future Prospects







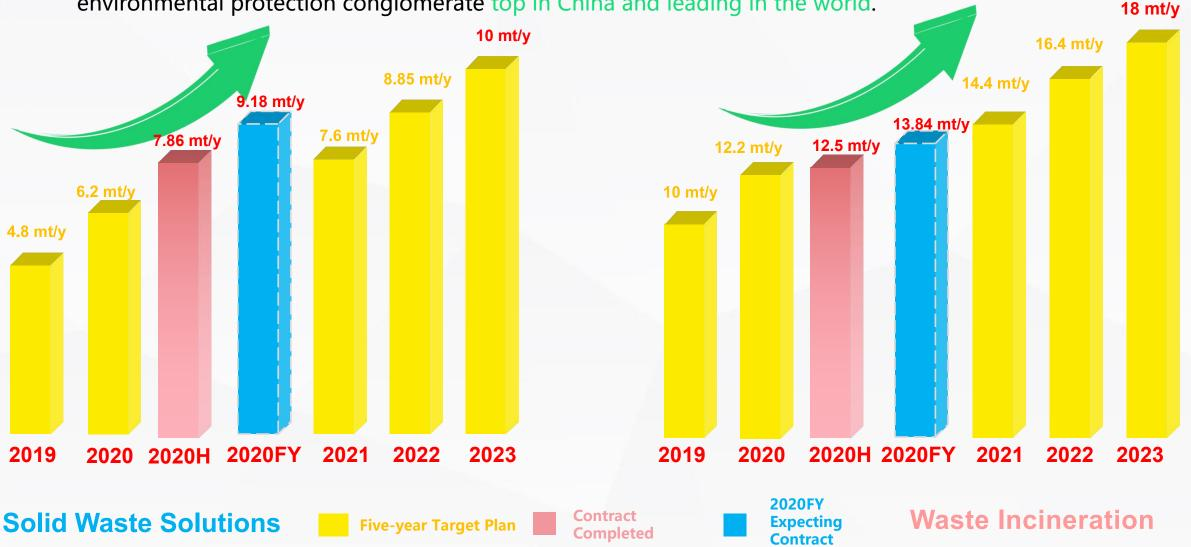
Notes:

1. Cornerstone investors: Including CNBM, TCC Investment Group, and Asia Cement (China) Holdings Corporation.

2. The equity statistics were as at June 2020.

Contract Scale Planning

We regard "Five-year Target Plan" as the development objective and strive to become a large-scale environmental protection conglomerate top in China and leading in the world.



4.2 Processing Capacity Planning



CONCH ♥ENTURE 中国海螺创业控股有限公司

Thank You!

Interim

2020

<image>